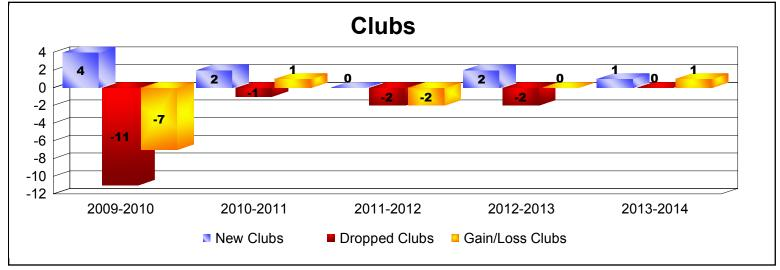
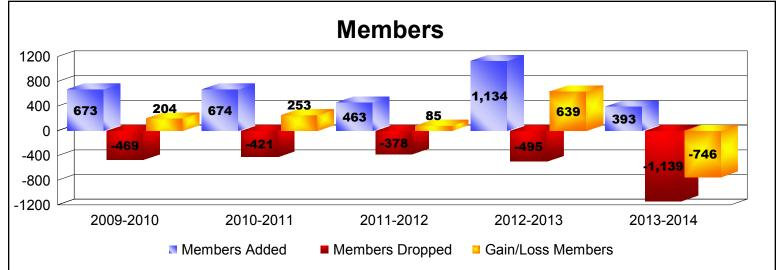
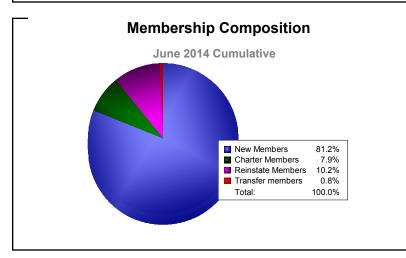
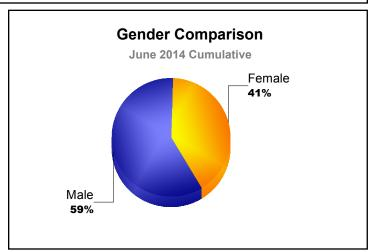
District 323A1 As of June 2014 Cumulative

Year	New Clubs	Dropped Clubs	Gain/ Loss Clubs	New Members	Charter Members	Reinstate Members	Transfer Members	Total Member Added	Total Members Dropped	Gain/ Loss Members
2009-2010	4	-11	-7	388	271	10	4	673	-469	204
2010-2011	2	-1	1	601	41	21	11	674	-421	253
2011-2012	0	-2	-2	452	0	8	3	463	-378	85
2012-2013	2	-2	0	805	75	247	7	1134	-495	639
2013-2014	1	0	1	319	31	40	3	393	-1139	-746
Average	2	-3	-1	513	84	65	6	667	-580	87









MBR0065 Page 1 of 1 9/2/2014 12:30:27PM